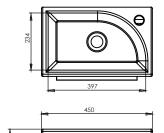
Technical Data Sheet

Sequence 450mm Floor Mounted Unit

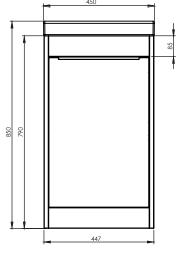
Whats in the box: 1x SQ450X + Handle/ Fixings



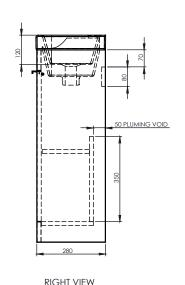
*Reference basin TDS for further info



TOP VIEW



FRONT VIEW



Diagrams not to scale All dimensions in mm tolerance of +/-5mm

Materials

Carcass: 18mm Painted MDF

Fascia Components: 18mm Painted MDF

Extra Dimensions

Internal Door Section Depth - Front to Back: 192mm
Fascia Height: 85mm
Internal Height Limit: 270mm

FAQs

Q: How big is the plumbing void? A: 50mm

Q: Are the handles fitted?

A: Yes, harpooned in position.

Q: How deep is the unit when the drawers are fully open?

A: Approx. 690mm including handle.

Q: Can the doors be adjusted? A: The doors can be adjusted as detailed in the supplied instructions.

Q: What is the interior finish of the unit?

A: The unit interior dark grey on all finishes other than white. White finish has MDF white internals.

NOTE: Colours unique to Tavistock - No RAL Code available

^{**}Dimensions are subject to change, customers are advised to measure actual product before commencing installation.

^{***}Fixing point dimensions are for guidance only/the positions of wall fixing must be checked when product is received.